Ecology

2010 SAMPLE EVENT (BASED ON 2010 RULES, NOT 2011)

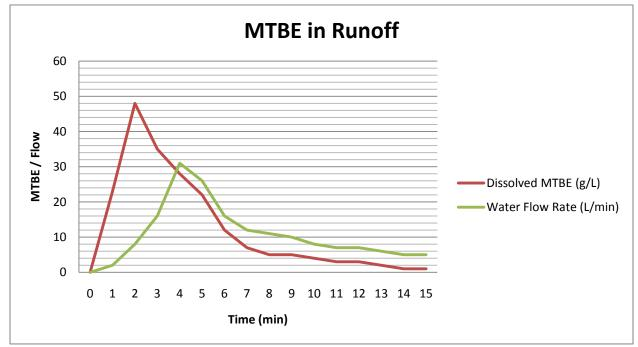
Highest score wins. Ties are broken in favor of teams that turn in their test earlier. You are given a maximum of 40 minutes to complete the test.

- 1) What is the term for the scientific study of how organisms interact with each other and with their environment?
- 2) Which is not a term for a non-native species?
 - A. introduced species
 - B. invasive species
 - C. alien species
 - D. exotic species
- 3) Approximately what percentage of exotic species introduced to North America become invasive species?
 - A. 1%
 - B. 14%
 - C. 28%
 - D. 53%
- 4) What theory states that, within a species, populations in colder climates have larger body masses?
 - A. Darwin's Law
 - B. Bergmann's Rule of Ecogeography
 - C. Theory of Succession
 - D. Leopold's Law of Distribution
- 5) Top predators significantly affect populations of lower trophic levels, including herbivores and plants. The term for this phenomenon is:
 - A. dynamic biomass forcing
 - B. community shock
 - C. ecological efficiency
 - D. trophic cascade
- 6) Which is not a method developed by milkweed to survive herbivory?
 - A. growing quickly at the expense of producing fewer toxins
 - B. producing toxins or other defensive mechanisms
 - C. out-competing ironweed, dogbane, foxglove, and switchgrass
 - D. attracting predators of herbivores
- 7) In the taiga, there is a large range of temperatures that inhabiting organisms must tolerate. An organism that can only tolerate a small range of temperatures is called:
 - A. eurythermal
 - B. poikilothermic
 - C. stenothermal
 - D. t-selected species
- 8) A new theory developed in 2009 provides a method of determining species diversity over large areas. It states that the number of species is proportional to the ¼ power of the area. Arbitrarily assuming that the proportionality

constant is 67.3 species*km² for the Colorado prairie, how many species occupy 38.000 square kilometers of this ecosystem? Use significant figures. http://www.sciencedaily.com/releases/2009/07/090709174751.htm


- According to research by a professor at the University of Zurich, fertilization of grasslands has led to ______ in productivity and ______ in species biodiversity.
 - A. an increase; a decrease
 - B. a decrease; a decrease
 - C. a decrease; an increase
 - D. an increase; an increase
- 10) Research from Oregon State University in 2009 shows that an increase in the abundance of grassland herbivorous species (mule deer, rabbits, and feral pigs) indirectly leads to a higher _____.
 - A. chance of climax community establishment
 - B. predator death rate
 - C. prevalence of viral plant disease
 - D. local carrying capacity
- 11) While forests sequester carbon dioxide, mitigating the greenhouse effect, some also ______, causing short-term local warming effects, according to Yakir and Rotenberg.
 - A. reduce albedo
 - B. have net positive greenhouse gas emissions
 - C. increase infrared diffraction
 - D. prevent the spread of more productive wetlands
- 12) What is another common name for a taiga or coniferous forest?
- 13) "During the 2003 fire season, blazes in the taiga forests of Eastern Siberia were part of a vast network of fires across Siberia and the Russian Far East, northeast China and northern Mongolia. Fires in Eastern Siberia have been increasing in recent years, and the 2003 spring and summer seasons are the most extensive recorded in over 100 years." These fires have caused changes in the plants and wildlife present. Such changes are generally termed:
- 14) Bryophyte succession in taigas starts with feathermoss, which is then replaced by hummock *Sphagna*, and is finally dominated by hollow *Sphagna*. As this succession occurs, more light became available and the water table rose, making it easier for incoming species to survive. This type of succession is termed:
- 15) Taiga on inorganic soil may shift to a peatland as a thick forest floor accumulates and the water table rises. What is the *specific* term for this process?
- 16) Grasslands are turning into deserts by the process of desertification. Factors causing this shift are climate change, rain infiltration, overgrazing, fire suppression, fertile soil accumulation, and wind shielding by plants. Which of these factors are allogenic as opposed to autogenic?
- 17) What is the most widely-used grass in producing ethanol in the United States?
- 18) "Known for its hardiness and rapid growth, this perennial grows during the warm months to heights of 2–6 feet. [It] can be grown in most parts of the United States, including swamplands, plains, streams, and along the shores & interstate highways. It is self-seeding (no tractor for sowing, only for mowing), resistant to many diseases and pests, & can produce high yields with low applications of fertilizer and other chemicals. It is also tolerant to poor soils, flooding, & drought; improves soil quality and prevents erosion due its type of root system. [It is an] approved cover crop for land protected under the federal Conservation Reserve Program (CRP). CRP is a government program that pays producers a fee for not growing crops on land on which crops recently grew." The grass described above is an attractive feedstock for cellulosic ethanol production. What is its common name?

Methyl tert-butyl ether (MTBE) is a water-soluble compound added to gasoline to decrease engine knock, but it contaminates groundwater. There is a spill of gasoline with MTBE additive in a village at the top of a mountain above a taiga. Shortly after, the runoff from a storm carries the MTBE into the ecosystem at a lower elevation. The hydrograph below shows the flow rate of runoff water in a gully, and the pollutograph shows the concentration of MTBE in the runoff.




- 19) What is the peak water flow rate in liters per minute?
- 20) What is the peak concentration of MTBE in grams per liter?
- 21) When does the peak flow of MTBE occur? Consider only time increments of 1 minute (e.g. 13 minutes is acceptable, but 13.2 is not).
- 22) What is the peak flow of the pollutant, MTBE, at this time?
- 23) What is the name for a species whose existence affects the well-being of several other species?
- 24) What is the term for the "ecological role of an organism in a community especially in regard to food consumption?"
- 25) What type of biodiversity describes the variety of different species in a community?
- 26) What is the process by which competing species are naturally selected to occupy different niches as they evolve?
- 27) Taiga fragmentation occurs when roads are built through the forest, breaking the ecosystems' species up into smaller metapopulations. These are more likely to go extinct because of chance extinction. Describe this effect.
- 28) The creation of small taiga patches through fragmentation limits bird populations that can only survive in the central areas of a forest because they cannot tolerate dry conditions on the edges of the forest. This is due to the basic geometry of patches compared to large habitats. Habitat fragmentation causes a decrease in the ______ ratio (generic description of ratio).
- 29) What is the term for the loss of local genetic variation that occurs when a new population is established from a small number of individuals from a much larger population?
- 30) An ecotone exists between the taiga and a colder biome to the north. What is the biome to the north?

Identify the following organisms of the taiga by their common names:



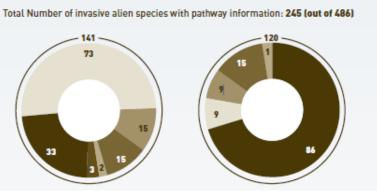
- 31) see photo above
- 32) see photo above
- 33) see photo above
- 34) see photo above

Identify the following organisms of grasslands and savannas by their common names:



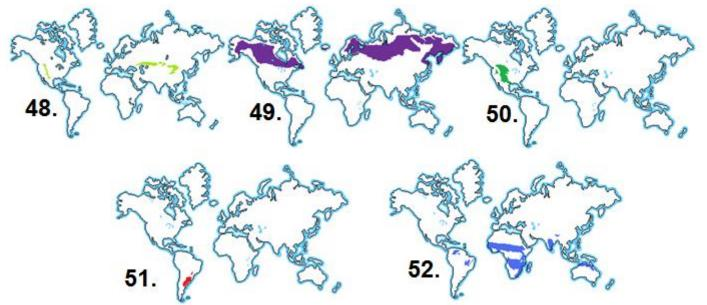
- 35) see photo above
- 36) see photo above
- 37) see photo above

There are many pathways for introduction of invasive species in Canada's ecosystems, both intentional and unintentional. Match the following pathways with the number of invasive alien species they have been associated with:



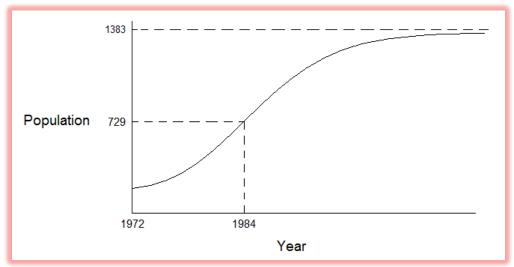
- 38) intentional introduction for research
- 39) unintentional introduction with freight, packing materials, machinery, equipment, etc.
- 40) intentional introduction as agricultural crop
- 41) unintentional introduction through recreation/tourism (baggage, camping equipment, boats, etc.)
- 42) intentional introduction as ornamental or landscaping plant
- 43) unintentional introduction with plant products (contaminants in seed, forage, produce, wood products, garden supplies)
- 44) Of the following limiting factors affecting a population of prairie dogs on a prairie in Nebraska, which is/are density-independent rather than density-dependent? [you may select multiple answer choices]
 - A. depth of the local drinking pond
 - B. heat wave
 - C. bacterial pneumonia
 - D. population of coyotes
 - E. all are density-dependent
- 45) Which of the following is not an example of a grassland biome?
 - A. pampas
 - B. tundra
 - C. steppe
 - D. prairie
- 46) Which of the following is often considered a transition region between desert and tropical rainforest?
 - A. savanna
 - B. prairie
 - C. steppe
 - D. pompas
- 47) According to an ecologist of the mid-20th century, "a population will grow (or decline) exponentially as long as the environment experienced by all individuals in the population remains constant." Who is the ecologist that stated this law?
 - A. Aldo Leopold
 - B. Thomas Malthus
 - C. Leonhard Euler
 - D. Charles Darwin

Identify the biomes shown in the map of distribution using these choices: steppe, prairie, savanna, pampas, taiga.



- 48) see map above
- 49) see map above
- 50) see map above
- 51) see map above
- 52) see map above
- 53) The plains zebra of the African savanna is an herbivore that feeds primarily on grass. Its habitat is being occupied by farms, and livestock are eating the same grass that the zebras feed on. The plains zebra is unable to feed on a few different grass species available to it. In terms of the information given, what is the difference between its realized niche and its fundamental niche?
 - A. the realized niche is limited by farms, competing livestock, and its inability to eat certain grasses
 - B. the realized niche is limited by farms and competing livestock
 - C. the realized niche is limited by competing livestock
 - D. the realized niche is broader than the fundamental niche
- 54) When fires occur in the pampas, most of the trees die, but the grasses are able to survive. Of the choices given, what is the most important factor for the grasses' survival?
 - A. fire resistance of lower stalks
 - B. fire shielding from nearby bryophyte patches
 - C. high water flow in xylem
 - D. deeper roots

Below is the graph of a long-eared owl population in an Alaskan taiga.



55) What is the carrying capacity for this population?

- 56) Classify the curve above:
 - A. exponential s-curve
 - B. exponential j-curve
 - C. logistic s-curve
 - D. logistic j-curve
- 57) A population of Canadian lynx (*Lynx canadensis*) lives in a taiga region of western Canada. The fake life table below shows how many survive at each age. Draw a survivorship curve given the following data.
- 58) What type (Type I, II, or III) of survivorship does the graph that you just drew display?

Age (x)	Individuals Surviving to Age x	
0	184	
1	165	
2	162	
3	160	
4	156	
5	147	
6	142	
7	140	
8	135	
9	130	
10	121	
11	105	
12	87	
13	65	
14	43	
15	16	
16	3	
17	0	

Ecology C 2010 North Carolina State Tournament Answer Sheet

Геат Name:	
Геат Number:	
Participant Names:	

1.	33.	
2.	34.	
3.	35.	
4.	36.	
5.	37.	
6.	38.	
7.	39.	
8.	40.	
9.	41.	
10.	42.	
11.	43.	
12.	44.	
13.	45.	
14.	46.	
15.	47.	
16.	48.	
17.	49.	
18.	50.	
19.	51.	
20.	52.	
21.	53.	
22.	54.	
23.	55.	
24.	56.	
25.	57.	
26.		
27.		
28.		
29.		
30.		
31.		
32.	 58.	
52.	50.	

Ecology 2010 SAMPLE EVENT

Answer Key

- 1. ecology
- 2. B. invasive species
- 3. A. 1%
- 4. B. Bergmann's Rule of Ecogeography
- 5. D. trophic cascade
- 6. C. out-competing ironweed, dogbane, foxglove, and switchgrass
- 7. C. stenothermal
- 8. 167 species OR 167
- 9. A. an increase; a decrease
- 10. C. prevalence of viral plant disease
- 11. A. reduce albedo
- 12. boreal forest
- 13. succession OR anything containing "succession"
- 14. facilitative succession OR facilitative
- 15. paludification
- 16. climate change, fire suppression, overgrazing
- 17. corn OR maize
- 18. switchgrass
- 19. 31 L/min
- 20.48 g/L
- 21. 4 min
- 22. 868 g/min
- 23. keystone species
- 24. niche
- 25. species biodiversity
- 26. niche differentiation
- 27. A smaller population has a greater chance of having all males or females die without any others to replace them or re-colonize the patch.
- 28. interior to edge OR core to edge OR anything synonymous
- 29. founder effect
- 30. tundra
- 31. spruce tree OR anything with "spruce"

- 32. wolf OR anything with "wolf"
- 33. birch tree OR anything with "birch"
- 34. cedar tree OR anything with "cedar"
- 35. milkweed OR anything with "milkweed" OR bloodflower OR bloodroot
- 36. coyote OR anything with "coyote" OR "prairie wolf" OR "American Jackal"
- 37. acacia tree OR anything with "acacia"
- 38. 2
- 39. 15
- 40.33
- 41. 1
- 42.73
- 43.86
- 44. B. heat wave
- 45. B. tundra
- 46. A. savanna
- 47. B. Thomas Malthus
- 48. steppe
- 49. taiga
- 50. prairie
- 51. pampas OR pampa
- 52. savanna
- 53. B. the realized niche is limited by farms and competing livestock
- 54. D. deeper roots
- 55. 1383
- 56. C. logistic s-curve
- 57. See graph below. No partial credit. Curve must have: 1) shape, 2) correct axis labels,3) correct starting & ending points
- 58. Type I

